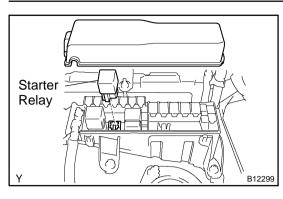
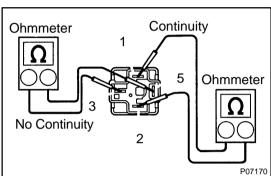
INSPECTION

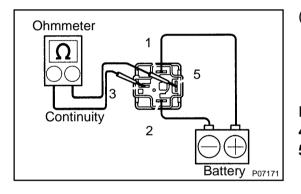
1.

2.

STARTER RELAY







3. INSPECT STARTER RELAY

- (a) Inspect the relay continuity.
 - (1) Using an ohmmeter, check that there is continuity between terminals 1 and 2.

If there is no continuity, replace the relay.

REMOVE RELAY BOX COVER

REMOVE STARTER RELAY

(2) Check that there is no continuity between terminals3 and 5.

If there is continuity, replace the relay.

- (b) Inspect the relay operation.
 - (1) Apply battery positive voltage across terminals 1 and 2.
 - (2) Using an ohmmeter, check that there is continuity between terminals 3 and 5.

If there is no continuity, replace the relay.

- 4. REINSTALL STARTER RELAY
- 5. REINSTALL RELAY BOX COVER

ST01G-04