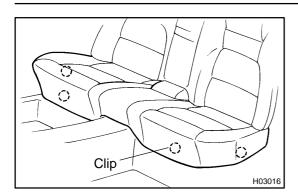
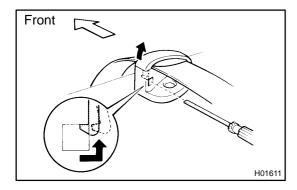
BO0PM-01



## **REMOVAL**

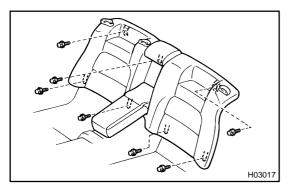
## 1. REMOVE SEAT CUSHION ASSEMBLY

Remove the seat cushion assembly.



## 2. REMOVE SEATBACK ASSEMBLY

- (a) Using a screwdriver, remove the rear seat belt from the belt guide as shown in the illustration.
- (b) Remove the LH and RH headrests.



(c) Remove the 7 bolts, then raise the seatback assembly upward to remove the seatback assembly.

Torque: 18 N·m (185 kgf·cm, 13 ft·lbf)

2000 LEXUS LS400 (RM717U)

Author: Date: 2230